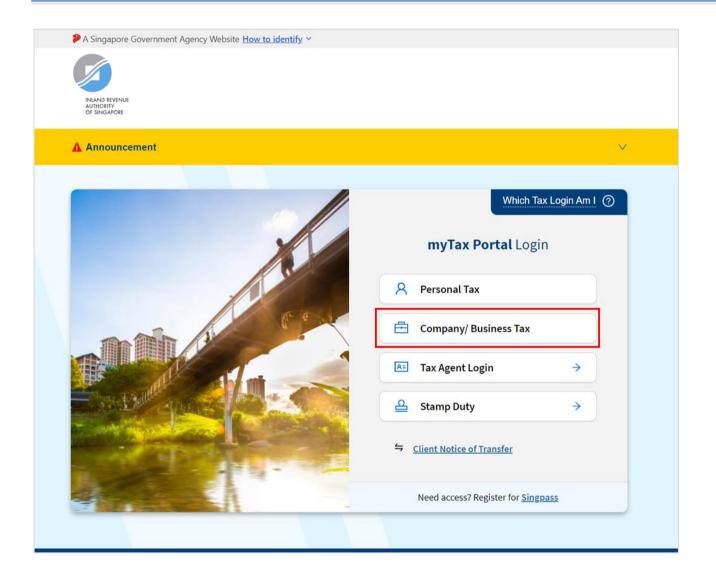


# User Guide

Appeal for Penalty Waiver (Corporate Tax)



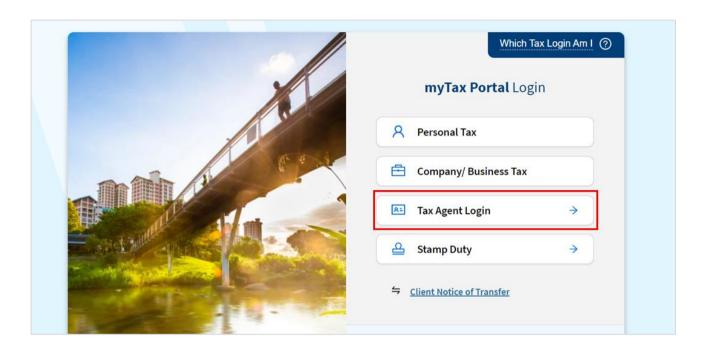
1. At *myTax* Portal login page, select the relevant type of Login.

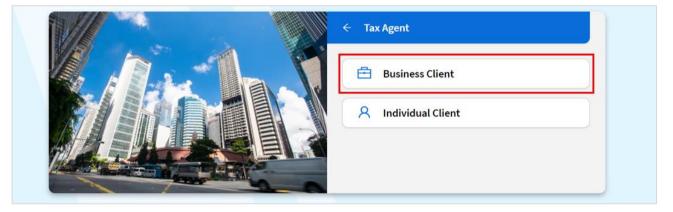
"Company/ Business Tax" if you are logging in on behalf of your company or business.

For steps on logging in to myTax Portal, you can refer to <u>Guide on How to Log In to myTax Portal</u>.

#### Note

Please ensure that you have been duly authorised by the company or business with Corppass > Corporate Tax (Filing and Applications) and/or Corporate Tax (Payment) before making the appeal.



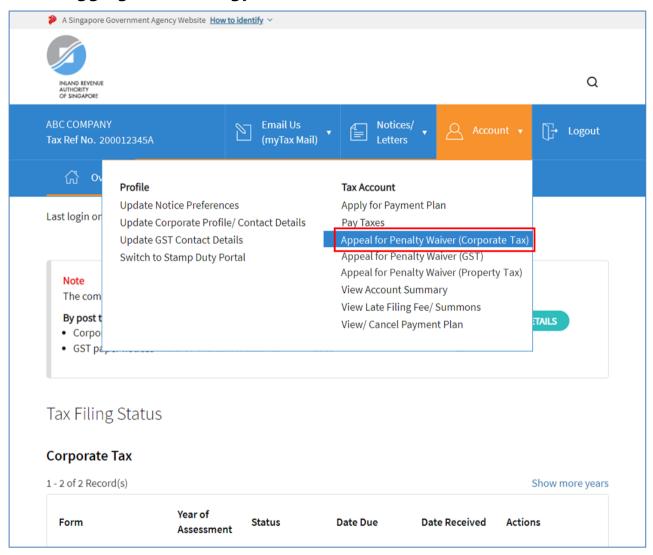


"Tax Agent Login → Business Client" if you are logging in on behalf of your client.
For steps on logging in to myTax Portal, you can refer to Guide on How to Log In to myTax Portal.

#### **Note**

Please ensure that you have been duly authorised by the company or business with Corppass > Corporate Tax (Filing and Applications) and/ or Corporate Tax (Payment) before making the appeal.

# **After logging in with Singpass**



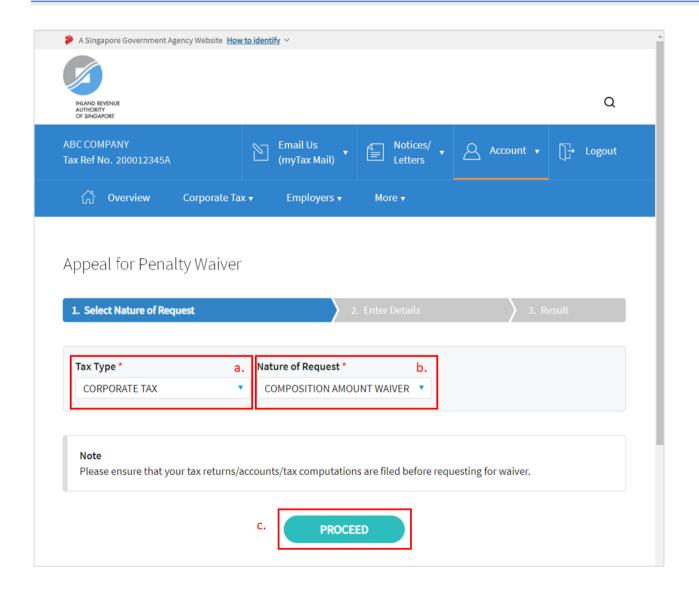
#### Step No. Action

2. At "Overview" page, click on "Account" dropdown list and select "Appeal for Penalty Waiver (Corporate Tax)".

Click on the link below for the step-by-step guide to:

- Appeal for Waiver of Composition Amount
- Appeal for Waiver of Late Payment Penalty

# APPEAL FOR WAIVER OF COMPOSITION AMOUNT



- 1. At "Select Nature of Request" page,
- a. Select "CORPORATE TAX" from the "Tax Type" dropdown list.
- b. Select "COMPOSITION

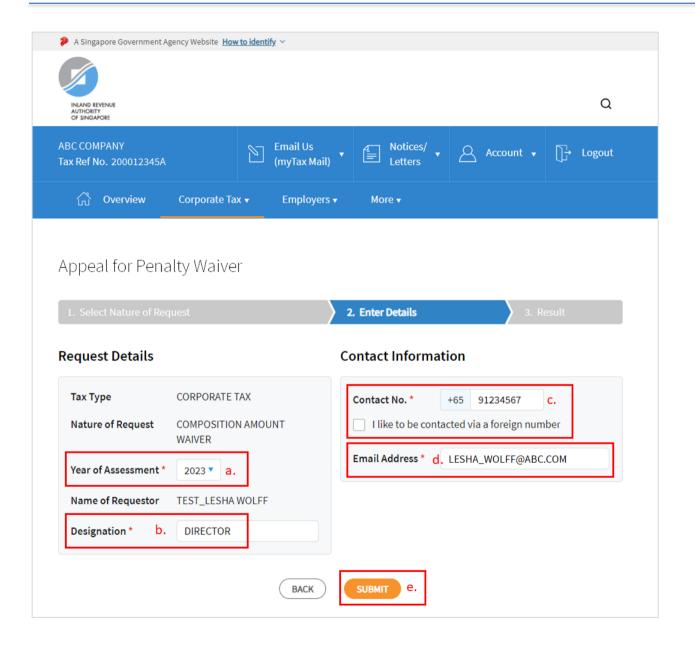
  AMOUNT WAIVER" from

  "Nature of Request" dropdown

  list.
- c. Click on "**PROCEED**" button.

#### Note

Please ensure that you have been duly authorised by the company or business with Corppass > Corporate Tax (Filing and Applications) and/or Corporate Tax (Payment) before making the appeal.



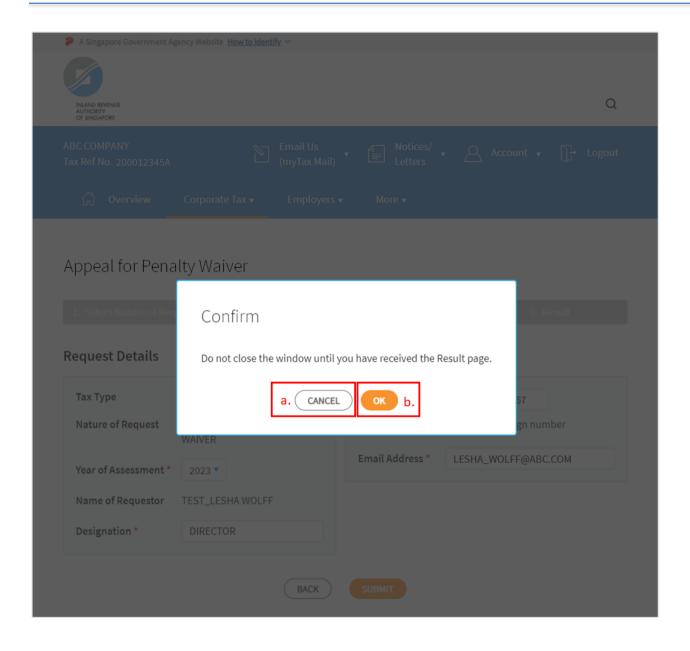
- 2. At the "Enter Details" page, please provide the following information:
- a. Select the "Year of Assessment" from the dropdown list.
- b. Enter your "**Designation**"
- c. Enter your "Contact No.".

If you do not have a local number, click on the checkbox "I like to be contacted via a foreign number" to enter Country Code, Area Code, foreign contact number.

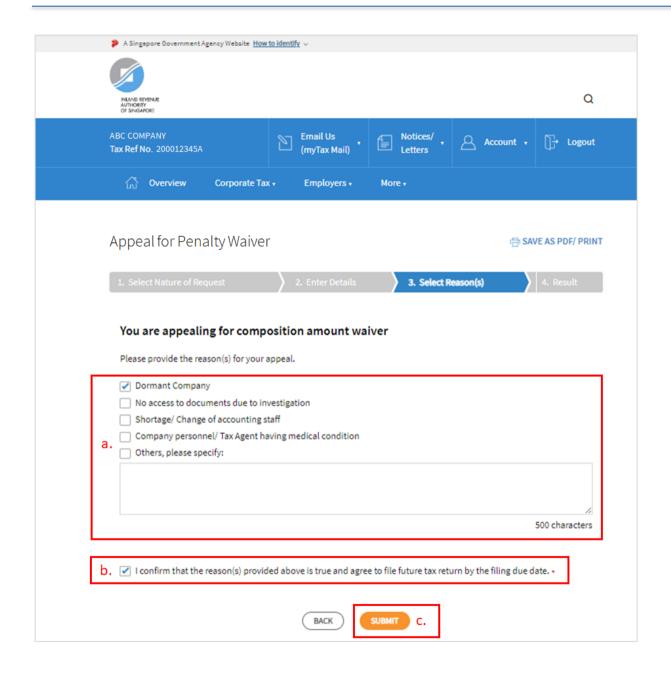
- d. Enter your "**Email Address**".
- e. Click on "SUBMIT" button.

#### Note

Appeal for waiver of composition amount for current Year of Assessment will only be available after 30 November.



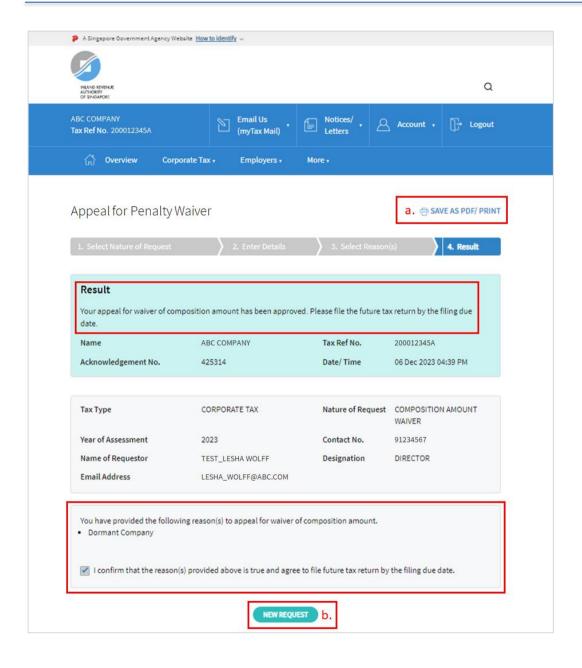
- 3. At the message box, please click on
- a. "CANCEL" button to return to the "Enter Details" page if you wish to make amendments.
- b. "**OK**" button if you confirm the details entered are correct.



- 4. You may be re-directed to "Select Reason(s)" page to provide reasons for your appeal.
- a. Click on the checkbox for the reason(s) of your appeal.

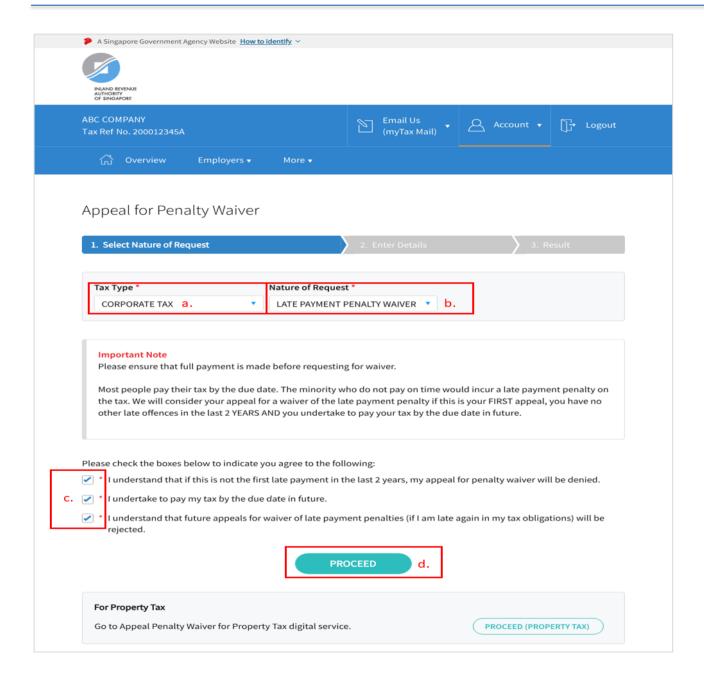
If you have other reasons not specified in the list, please click on the checkbox "Others, please specify:" and input your reasons in the textbox.

- b. Click on the checkbox to confirm the reason(s) you have provided is true and you are agreeable to the condition.
- c. Click on "SUBMIT" button.



- 5. The outcome of your appeal and the reason(s) you have provided will be displayed on the "**Result**" page.
  - You may proceed to click on:
- a. "SAVE AS PDF/ PRINT" button to print the page.
- b. "**NEW REQUEST**" button to make another appeal.
  - A copy of the Result Page will be stored in "Notices/ Letters > Corporate Tax".

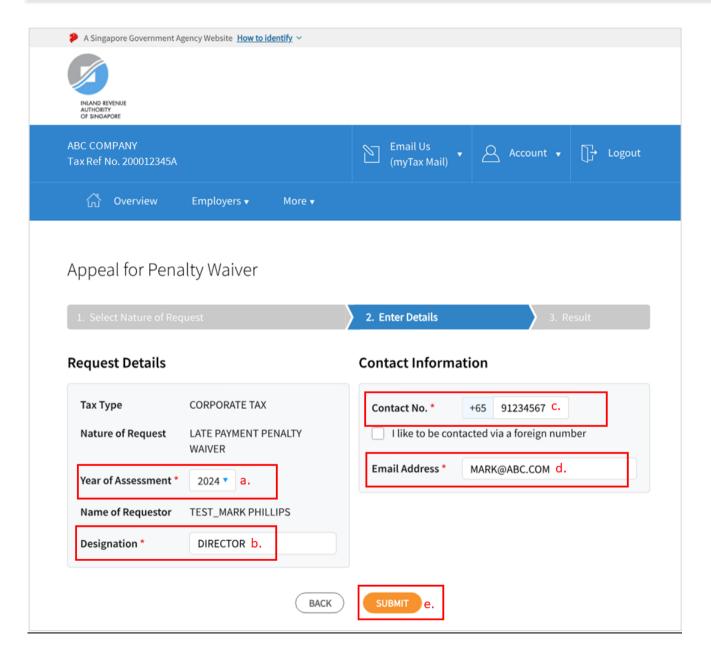
# APPEAL FOR WAIVER OF LATE PAYMENT PENALTY



- 1. At "Select Nature of Request" page,
- a. Select "CORPORATE TAX" from "Tax Type" dropdown list.
- b. Select "LATE PAYMENT
  PENALTY WAIVER" from
  "Nature of Request" dropdown
  list.
- c. Read all the 3 conditions and click on the checkboxes if you agree to the conditions.
- d. Click on "PROCEED" button.

#### Note

Please ensure that you have been duly authorised by the company or business with **Corppass** > **Corporate Tax (Payment)** before making the appeal.



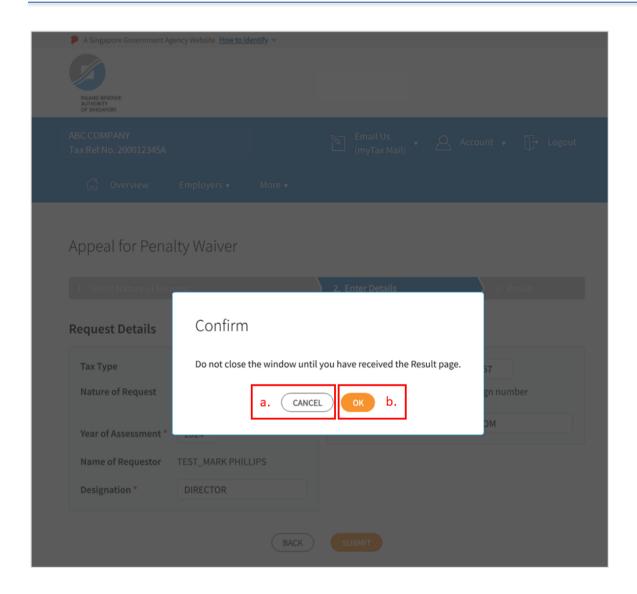
- 2. At "**Enter Details**" page, please provide the following information:
- a. Select the "Year of Assessment" from the dropdown list.
- b. Enter your "**Designation**".
- c. Enter your "Contact No.".

If you do not have a local number, click on the checkbox "I like to be contacted via a foreign number" to enter Country Code, Area Code, foreign contact number.

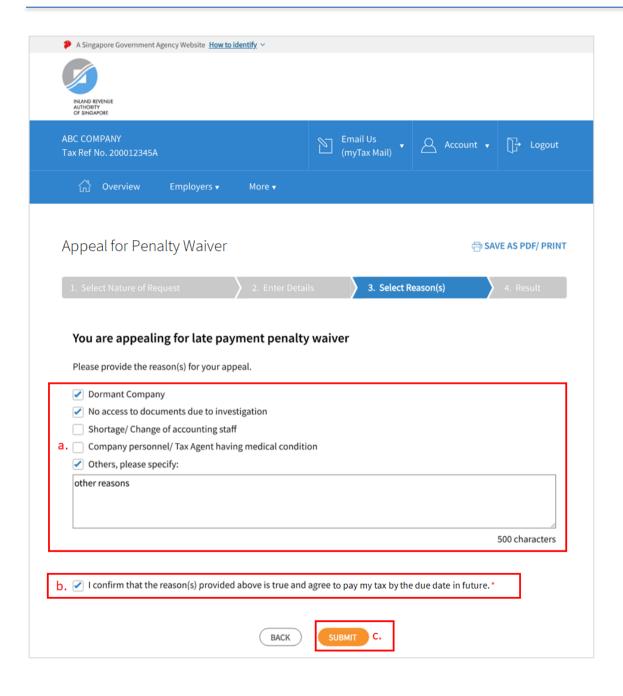
- d. Enter your "Email Address".
- e. Click on "SUBMIT" button.

#### <u>Note</u>

Appeal for waiver of Late Payment Penalty is available for 1 back, current and 2 advance Year of Assessment. Current Year of Assessment changes after 30 November.



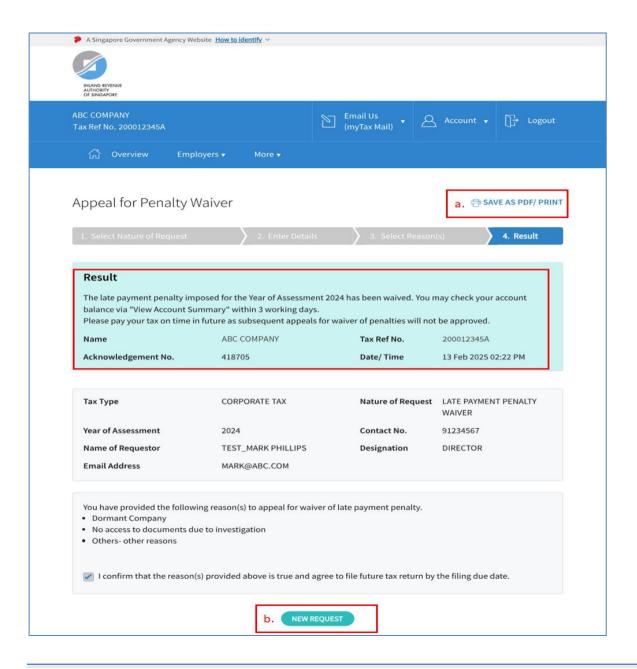
- 3. At the message box, please click on
- a. "CANCEL" button to make amendments to the details entered at "Enter Details" page.
- b. "**OK**" button once you have confirmed the details entered are correct.



- 4. You may be re-directed to "Select Reason(s)" page to provide reasons for your appeal.
- a. Click on the checkbox for the reason(s) of your appeal.

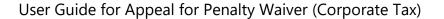
If you have other reasons not specified in the list, please click on the checkbox "Others, please specify:" and input your reasons in the textbox.

- b. Click on the checkbox to confirm the reason(s) you have provided is true and you are agreeable to the condition.
- c. Click on "SUBMIT" button.



- 5. The outcome of your appeal will be displayed on the "**Result**" page.
  - You may proceed to click on
- a. "SAVE AS PDF/ PRINT" button to print the page.
- b. "**NEW REQUEST**" button to make another appeal.

A copy of the Result page will be stored in "Notices/ Letters → Corporate Tax".



Published by Inland Revenue Authority of Singapore

Published on 18 Mar 2025

The information provided is intended for better general understanding and is not intended to comprehensively address all possible issues that may arise. The contents are correct as at 18032025 and are provided on an "as is" basis without warranties of any kind. IRAS shall not be liable for any damages, expenses, costs or loss of any kind however caused as a result of, or in connection with your use of this user guide.

While every effort has been made to ensure that the above information is consistent with existing policies and practice, should there be any changes, IRAS reserves the right to vary its position accordingly.

© Inland Revenue Authority of Singapore